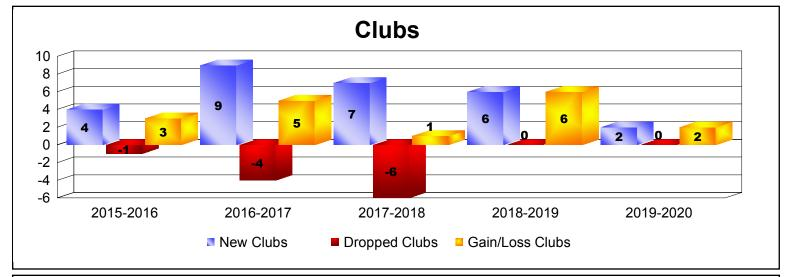
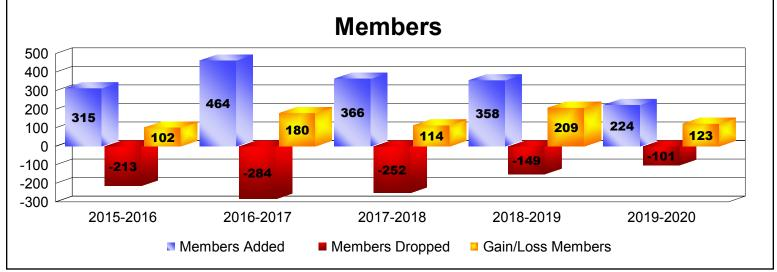
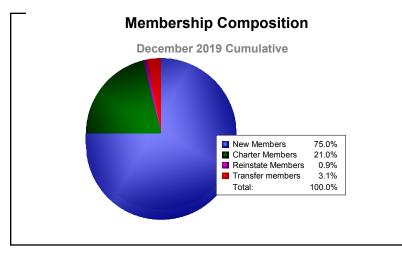
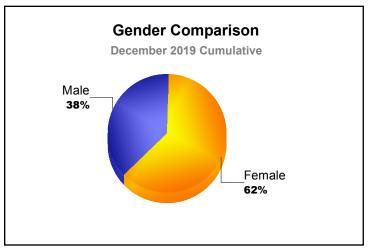
District E 4 As of December 2019 Cumulative

Year	New Clubs	Dropped Clubs	Gain/ Loss Clubs	New Members	Charter Members	Reinstate Members	Transfer Members	Total Member Added	Total Members Dropped	Gain/ Loss Members
2015-2016	4	-1	3	210	97	4	4	315	-213	102
2016-2017	9	-4	5	210	245	6	3	464	-284	180
2017-2018	7	-6	1	155	206	1	4	366	-252	114
2018-2019	6	0	6	203	150	2	3	358	-149	209
2019-2020	2	0	2	168	47	2	7	224	-101	123
Average	6	-2	3	189	149	3	4	345	-200	146









MBR0065 Page 1 of 1 1/6/2020 4:32:01AM